

The University of Michigan Facts and Figures 2022

Updated February 2022 umich.edu/facts-figures



Our Mission

The mission of the University of Michigan is to serve the people of Michigan and the world through preeminence in creating, communicating, preserving, and applying knowledge, art, and academic values, and in developing leaders and citizens who will challenge the present and enrich the future.

University of Michigan Regents

Jordan B. Acker

Term expires 1/01/27, Huntington Woods

Michael J. Behm

Term expires 1/01/23, Grand Blanc

Mark J. Bernstein

Term expires 1/01/29, Ann Arbor

Paul W. Brown

Term expires 1/01/27, Ann Arbor

Sarah Hubbard

Term expires 1/01/29, Okemos

Denise Ilitch

Term expires 1/01/25, Bingham Farms

Ron Weiser

Term expires 1/01/25, Ann Arbor

Katherine E. White

Term expires 1/01/23, Ann Arbor

Mary Sue Coleman, ex officio

U-M President

Ann Arbor Campus

19 Schools and Colleges

More than 275 Degree Programs

15:1 Student to Faculty Ratio

#4 Overall and #1 Public University
MONEY Magazine's Best Colleges (2020)

#1 Best Small College Towns in America *Wallethub* (2019)


#3 National Undergraduate Public Universities


U.S. News & World Report (2020)

#1 U.S. Public University

OS World University Rankings (2019–20)

#16 World Reputation Rankings *Times Higher Ed* (2020)





97% First-Year Student Retention Rate 92% of Students Graduate within Six Years

110 Grad Programs in the Top 10 U.S. News & World Report (2021)

2 of 3 Undergrads Receive Financial Aid More than \$707.9M in Scholarships and Fellowships Awarded to Students (2020–21)

More than 900 student-athletes 29 NCAA Division I teams 404 all-time Big 10 Athletic Championships



(\$)

2020 Entering Class

3.9 Average High School GPA 32–35 Average ACT 1380–1550 Average SAT

Go Blue Guarantee

goblueguarantee.umich.edu

Free Tuition

for Michigan families with incomes \$65,000 and under Assets below \$50,000

Tuition Support

for some families earning more

Four Years for Qualifying In-State Students

1 out of 4 In-State Undergraduates Pay No Tuition Due to Financial Aid

Ann Arbor, Dearborn & Flint campuses

Research

#1 in Research Volume Among U.S. Research Universities

National Science Foundation

\$893M In Annual Federally Sponsored Research

(2021)


\$1.58B In Annual Research Expenditures (2021)

More than 1,500 Students Participated annually in the Undergrad Research Opportunity Program (UROP) (2020)

Tech Transfer

502 New Inventions Reported (2021)

23 New Business Startups (2021)



Ann Arbor, Dearborn and Flint Campuses



In 2021, Michigan students came from

82 Michigan Counties

50 States

139 Countries

More than 640,000 Living Alumni Worldwide

One of the State's Top 5 Employers

Crain's Detroit Business (2021)

More than \$11⁺B total revenue for operating activities

(2018-2021)



Fall 2021 Undergraduate Enrollment

Ann Arbor: 32,282

In-State: 16,905 Out-of-State: 15,377

Dearborn: 6,355 In-State: 5,910 Out-of-State: 445

Flint: 4,995 In-State: 4,745 Out-of-State: 250



Fall 2021 Graduate Enrollment

Ann Arbor: 17,996

Dearborn: 1,976

Flint: 1,423

Fall 2020 Student Organizations

Ann Arbor: More than 1,600

Dearborn: More than 150

Flint: More than 100



2020-2021 Tuition and Fees[‡]

Ann Arbor In-State: \$15,948**

Ann Arbor Out-of-State: \$52,266**

Dearborn In-State: \$13,152 Dearborn Out-of-State: \$27,120

Flint In-State: \$5,898

Flint Out-of-State: \$11,721

2020-2021 Room and Board

Ann Arbor: \$12,034**

Dearborn: N/A

Flint: \$9,116 (average)

**2020–21 costs for an LSA undergraduate ‡Based on 15-credit semester course load

Total Employment:

29,774 (2021)

Economic Impact on the State of Michigan:

\$11B

University Research Corridor

Michigan Medicine



#1 Best Hospital in Michigan#1 Children's Hospital in Michigan

Honor Roll of Best Hospitals

U.S. News & World Report (2021)

#8 Best Hospital in Nation

Newsweek (2021)

Ranked Nationally in

14 Adult Specialties

10 Children's Specialties

U.S. News & World Report (2021)

Three Hospitals and more than 125 Health Clinics/Centers

24,000 Employees*

(2021)

More than 2.6M Clinic Visits

(2021)

*U-M Health Employees. Excludes Medical School.

Information was aggregated from university sources, including Financial Operations, Michigan Almanac, HRAA, OUA, Michigan Medicine and the Office of the Registrar and is believed to be current as of February 2022. Every effort has been made to ensure the accuracy of the information provided.

© 2022 Regents of the University of Michigan. Produced by Michigan Creative, a unit of the Office of the Vice President for Communications.